## **Morning Note**

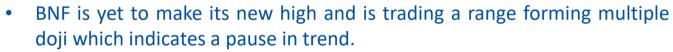


20<sup>th</sup> February 24

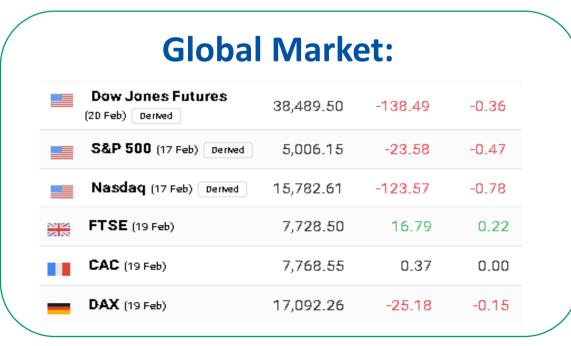
LTP	22122.25
R1	22180
R2	22350
S1	21850
S2	21550




- Nifty has able to close above its all time high and close near the opening • forming a doji pattern.
- Nifty after multiple try has able to close above its previous all time high • indicating a positive sentiment in the market.
  - Buy on Dip strategy would be the best way to enter Nifty.



For any move BNF need to trade above/ below the high/low of doji. •







			_ \
INR 18636.45	LTP	46218.90	- )
18000.00	LIP	40210.50	
16535.50 16000.00	R1	46850	
15000.00	50	47050	
14000.00	R2	47250	
12105.40	S1	45850	
10.00	S2	45550	

Oll Activities:				
FII (Cr)	DII (Cr)			
-754.59	452.70			
719.97	-			
-25424.31	-			

**Morning Note** 

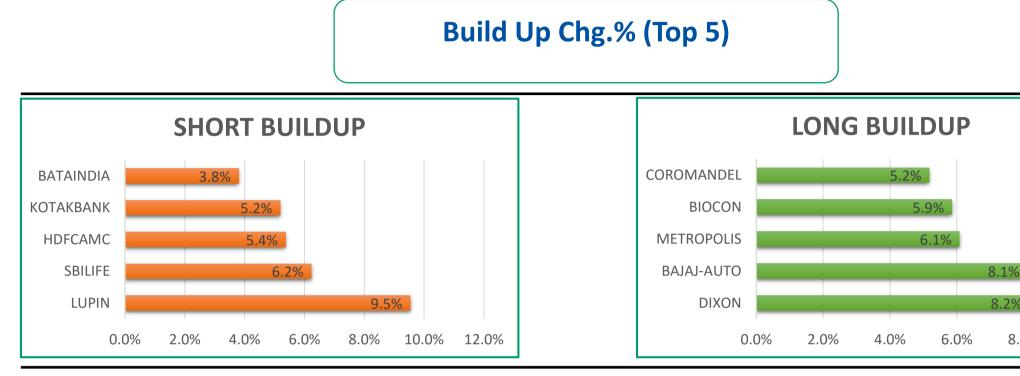
20<sup>th</sup> February 24





## **Morning Note**

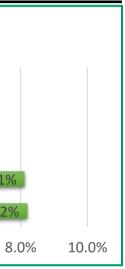
20<sup>th</sup> February 24



<b>Economic</b>	Ca	lendar

Time	Event	Expected	Pr
15:45:00	GBP- BoE Gov Bailey Speaks	1.5%	-
15:45:00	GBP- BoE MPC Member Broadbent Speaker	16%	
21:30:00	RUB- GDP Monthly (YoY) (Dec)	3.8%	4





### revious

- -3.2%
- 16%
- 4.4%

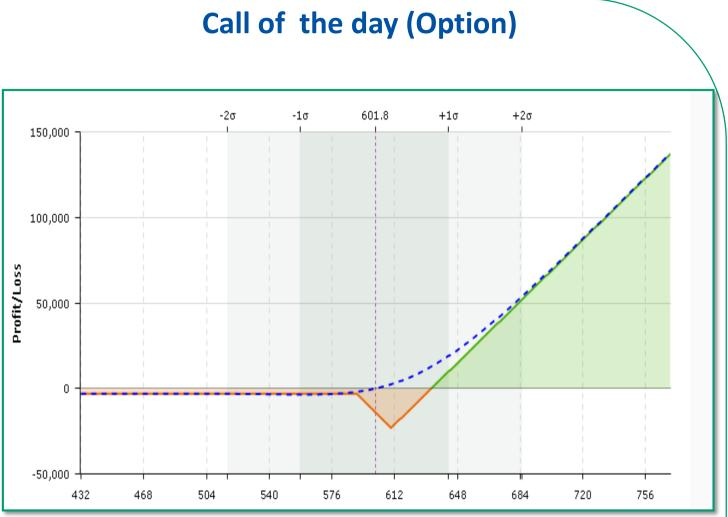
20<sup>th</sup> February 24

## **Morning Note**

### Call of the day (Cash)

• >





**BUY**: Bharti Airtel : Above : 1146 SL : 1130 TP : 1178 Rational: Price has regain strength after retracement with volume supporting the price indicating a bullishness in the stock.

### **Bullish**

Expiry 29th Feb 24 AU BANK (Back Spread) : Buy 2\* 610 CE, Sell 1\* 590 CE Break: 634 SL: 594 Approx. Risk Per Set : 1500 Approx. Reward Per Set : 3200



20<sup>th</sup> February 24

# Morning Note

### Nifty 50 Snapshot

Script	LTP	CHNG	%CHNG	R1	R2	S1	S2
NIFTY 50	22,122.25	81.55	0.37	22,234	22346.01	22,010.37	21,898.49
GRASIM	2,170.65	65	3.09	2,234	2298.168	2,106.89	2,043.13
BAJAJFINSV	1,618.60	42.7	2.71	1,656	1694.356	1,580.72	1,542.84
BAJAJ-AUTO	8,514.00	188.95	2.27	8,735	8955.576	8,293.21	8,072.42
CIPLA	1,471.35	30.65	2.13	1,496	1520.04	1,447.00	1,422.66
BHARTIARTL	1,141.40	21.4	1.91	1,160	1179.347	1,122.43	1,103.45
ICICIBANK	1,041.05	17.8	1.74	1,058	1075.075	1,024.04	1,007.02
DRREDDY	6,421.95	104.8	1.66	6,525	6628.247	6,318.80	6,215.65
BAJFINANCE	6,718.25	99.05	1.5	6,851	6984.685	6,585.03	6,451.82
UPL	497.35	6.45	1.31	504	509.8035	491.12	484.90
ADANIENT	3,265.00	41.4	1.28	3,323	3380.107	3,207.45	3,149.89
SUNPHARMA	1,527.75	17.8	1.18	1,545	1562.053	1,510.60	1,493.45
MARUTI	11,512.00	131.6	1.16	11,701	11890.62	11,322.69	11,133.38
TITAN	3,697.00	41.6	1.14	3,737	3777.601	3,656.70	3,616.40
ITC	409.2	4.6	1.14	415	421.2383	403.18	397.16
NESTLEIND	2,515.25	27.6	1.11	2,545	2573.896	2,485.93	2,456.60
APOLLOHOSP	6,647.25	46.7	0.71	6,750	6852.676	6,544.54	6,441.82
SBIN	759.65	4.95	0.66	769	778.7136	750.12	740.59
RELIANCE	2,940.00	18.85	0.65	2,973	3006.225	2,906.89	2,873.78
M&M	1,847.10	11.55	0.63	1,870	1891.943	1,824.68	1,802.26
TATACONSUM	1,154.50	7.05	0.61	1,168	1180.78	1,141.36	1,128.22
POWERGRID	276.1	1.55	0.56	279	282.4879	272.91	269.71
HINDUNILVR	2,388.50	13.25	0.56	2,404	2419.926	2,372.79	2,357.07
HCLTECH	1,675.00	7.55	0.45	1,690	1704.051	1,660.47	1,645.95
TECHM	1,308.30	5.75	0.44	1,327	1345.719	1,289.59	1,270.88



### 20<sup>th</sup> February 24

# Morning Note

Script	LTP	CHNG	%CHNG	R1	R2	S1	S2
BRITANNIA	4,930.25	16.55	0.34	4,968	5006.459	4,892.15	4,854.04
ADANIPORTS	1,311.00	4.15	0.32	1,327	1343.404	1,294.80	1,278.60
NTPC	338.7	0.95	0.28	342	345.0832	335.51	332.32
ONGC	274.55	-0.15	-0.05	279	282.8858	270.38	266.21
HDFCBANK	1,419.00	-0.9	-0.06	1,429	1439.65	1,408.67	1,398.35
DIVISLAB	3,726.00	-3.2	-0.09	3,756	3786.704	3,695.65	3,665.30
JSWSTEEL	819	-0.95	-0.12	828	836.1684	810.42	801.83
INFY	1,699.00	-2.65	-0.16	1,714	1729.135	1,683.93	1,668.86
ULTRACEMCO	9,900.00	-16.2	-0.16	9,946	9992.051	9,853.97	9 <i>,</i> 807.95
KOTAKBANK	1,732.00	-3.25	-0.19	1,745	1757.591	1,719.20	1,706.41
BPCL	653.05	-1.55	-0.24	663	673.6885	642.73	632.41
ASIANPAINT	2,998.00	-9.9	-0.33	3,018	3037.106	2,978.45	2,958.89
TATASTEEL	141.8	-0.5	-0.35	143	144.4193	140.49	139.18
AXISBANK	1,064.35	-4.4	-0.41	1,071	1078.17	1,057.44	1,050.53
TATAMOTORS	933.8	-4.8	-0.51	942	950.639	925.38	916.96
HINDALCO	512.9	-2.8	-0.54	518	522.9058	507.90	502.89
INDUSINDBK	1,485.00	-8.65	-0.58	1,502	1519.624	1,467.69	1,450.38
EICHERMOT	3,905.00	-23.65	-0.6	3,942	3979.838	3,867.58	3,830.16
TCS	4,099.85	-28.45	-0.69	4,154	4207.432	4,046.06	3,992.27
HEROMOTOCO	4,854.00	-40.3	-0.82	4,921	4987.364	4,787.32	4,720.64
LTIM	5,518.00	-62.4	-1.12	5,571	5624.717	5,464.64	5,411.28
HDFCLIFE	585.6	-6.85	-1.16	593	599.7686	578.52	571.43
WIPRO	536	-7	-1.29	546	556.7837	525.61	515.22
SBILIFE	1,488.90	-19.55	-1.3	1,513	1536.725	1,464.99	1,441.07
LT	3,341.15	-45.6	-1.35	3,390	3439.175	3,292.14	3,243.13
COALINDIA	459.65	-20.35	-4.24	481	502.6008	438.17	416.70



### **Kunal N Kamble Sr.Technical Research Analyst**

**Disclosure:** 

Bonanza Portfolio Ltd here by declares that views expressed in this report accurately reflect view point with subject to companies/securities. Bonanza Portfolio Ltd is responsible for the preparation of this research report and has taken reasonable care to achieve and maintain independence and objectivity in making any recommendations. Bonanza Portfolio Ltd or its associates or Analyst or his relatives may or may not hold beneficial ownership of 1% or more in the subject company at the end of the month immediately preceding the date of publication of this research report.

Bonanza Portfolio Ltd operates under the regulation of SEBI RegnNo.INH100001666

Disclaimer:

This research report has been published by Bonanza portfolio Ltd and is meant solely for use by the recipient and is not for circulation. This document is for information purposes only and information / opinions/ views are not meant to serve as a professional investment guide for the readers. Reasonable care has been taken to ensure that information given at the time believed to be fair and correct and opinions based thereupon are reasonable, due to the nature of research it cannot be warranted or represented that it is accurate or complete and it should not be relied upon as such. If this report is inadvertently send or has reached to any individual, same may be ignored and brought to the attention of the sender. Preparation of this research report does not constitute a personal recommendation or take into account the particular investment objectives, financials situations, and or needs of individual clients. Past performance is not a guide for future performance. This Report has been prepared on the basis of publicly available information, internally developed data and other sources believed by Bonanza portfolio Ltd to be reliable. This report should not be taken as the only base for any market transaction; however this data is representation of one of the support document among other market risk criterion. The market participant can have an idea of risk involved to use this information as the only source for any market related activity. The distribution of this report in definite jurisdictions may be restricted by law, and persons in whose custody this report comes, should observe, any such restrictions. The revelation of interest statements integrated in this analysis are provided exclusively to improve & enhance the transparency and should not be treated as endorsement of the views expressed in the analysis. The price and value of the investments referred to in this report and the income from them may go down as well as up. Bonanza portfolio Ltd or its directors, employees, affiliates or representatives do not assume any responsibility for, or war rant the accuracy, completeness, adequacy and reliability of such information / opinions / views. While due care has been taken to ensure that the disclosures and opinions given are fair and reasonable, none of the directors, employees, affiliates or representatives of Bonanza portfolio Ltd shall be liable. Research report may differ between Bonanza portfolio Ltd RAs and other companies on account of differences in, personal judgment and difference in time horizons for which recommendations are made. Research entity has not been engaged in market making activity for the subject company. Research analyst has not served as an officer, director or employee of the subject company. Research analyst have not received any compensation/benefits from the Subject Company or third party in connection with the research report

Bonanza Portfolio Ltd .Bonanza House, PlotNo.M-2, Cama Industrial Estate. Walbhat Road ,Goregaon(E),Mumbai– 400063Website:https://www.bonanzaonline.com

SEBIRegn.No.:INZ000212137

### BSECM:INB011110237 | BSEF&O:INF011110237 | MSEI: INE260637836

|CDSL:a)12033500|